

Professur für Demografie Professorship for Demography

Discussion Papers

+ OY

Uta Brehm & Henriette Engelhardt

On the Age-Specific Correlation between Fertility and Female Employment: Heterogeneity over Space and Time in OECD-Countries

> UNIVERSITA BRICH-UNICERSITA ORICH-UNICERSITATA OLLOS ON OLLOS ON DATE

No. 15/2013

Otto-Friedrich-Universität Bamberg University of Bamberg

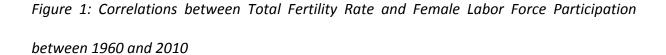
BER

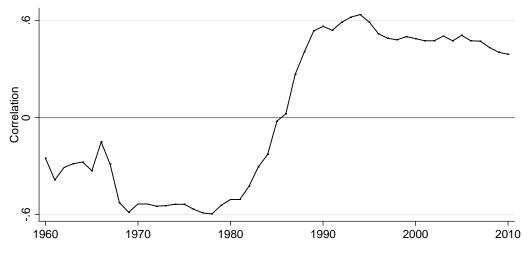
On the Age-Specific Correlation between Fertility and Female Employment: Heterogeneity over Space and Time in OECD-Countries

Uta Brehm and Henriette Engelhardt

1. Introduction

In studying the correlation between fertility and female labor force participation, a common hypothesis states that women with (small) children face, to some extent, an incompatibility with engaging in gainful employment. As a result, women are supposed to choose between the two alternatives, which is expected to result in a negative correlation between the total fertility rate (TFR) and female labor force participation (FLP), empirically. Up to the mid-1980s, this assumption is supported by data for OECD member states. Since then, research has registered a positive correlation as is shown in Figure 1.





Countries: Belgium, Canada, Denmark, Finland, France, Germany, Greece, Ireland, Italy, Japan, Luxembourg, Norway, Portugal, Spain, Sweden, United Kingdom, United States Data: See Appendix

While previous research has been focusing on underlying factors, such as social and labor market policies as well as changes in values and attitudes (e.g., Pampel 2001; Ahn and Mira 2002; Adserà 2004; Laat and Sevilla Sanz 2005; Engelhardt 2009; Luci and Thévenon 2010),

some crucial aspects remain almost unconsidered: on the one hand, one can assume compositional effects in the total rates that are specifically due to *age-specific differences*; on the other hand, *country heterogeneity* is an issue that may conceal the true nature of the association. More precisely, the interplays between FLP and TFR in, to begin with, different age groups have been influenced by various factors which themselves have undergone changes. These factors include, for example, the increasing enrollment in (higher) education, women's growing orientation towards both labor market and individual careers, as well as changing gender roles and family norms, all of which are well-researched developments and thus provide a theoretical basis to this study's analysis. Similarly, there are clear variations between states as they follow very different policies, guiding motives and mentalities. This country heterogeneity can be expected to occur not only between countries but also across time as states for the most part develop independently from one another.

This paper therefore aims to address these shortcomings by firstly considering and closely examining unobserved country-specific heterogeneity and by secondly accounting for both total and age-specific effects of TFR and FLP.

2. Analytical Framework

From a theoretical point of view, the difficulties in combining gainful employment and childbearing urge women to choose between these alternatives. Consequently, this decision should result in a negative correlation between fertility and female labor participation (Becker 1960, 1991; Mincer 1963; Willis 1973; Butz and Ward 1979). Empirical evidence, however, suggests a change in OECD countries' correlation between TFR and FLP from

2

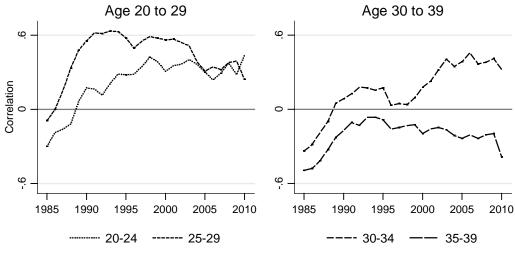
negative to positive values in the mid-1980s (e.g., Esping-Andersen 1999; Brewster and Rindfuss 2000; Pampel 2001; Ahn and Mira 2002; Rindfuss, Guzzo and Morgan 2003; Engelhardt, Kögel and Prskawetz 2004). Recent studies concentrate on finding reasons for this change in correlation, mainly based on pooled time series from OECD countries. Particularly, elements of family policy are considered to be relevant. Several authors attribute capital importance to childcare institutions (Ahn and Mira 2002; Engelhardt 2009; Luci and Thévenon 2010) and, to a lesser degree, to maternity benefits and part-time employment (Adserà 2004; Engelhardt 2009). Besides, the changes of attitudes and gender roles towards individualism and equality are considered to be similarly relevant (de Laat and Sevilla Sanz 2007; Pampel 2001; Castles 2003; Engelhardt 2009; Luci and Thévenon 2010; Luci 2011).

Age-Specificity

Beyond that, however, research has bequeathed a gap in studying the causal association between fertility and FLP. While it has focused on finding reasons for the overall relation, a crucial aspect of the association's composition, the age-specific rates of both fertility and FLP, has, to our knowledge, been ignored. Pursuing Adserà's (2004) family-economic approach, different age groups are connected to different periods of education, childcare and participating in and economically benefiting from the labor market – three periods of life that are fairly incompatible with one another (also see Brewster and Rindfuss 2000; Engelhardt, Kögel and Prskawetz 2004). The period of gainful employment goes along with a certain prospect of income as well as a risk of unemployment. Prospects of income increase and those of unemployment decrease as education, recent experience and the attachment to the market grow. As the major responsibility for childcare is still held by women, the period of childcare is accompanied by less time for and less commitment to both education and the labor market. The period of education, in contrast, aims for a maximum accumulation of human capital which is later on transferable to the period of gainful employment.

The described periods are connected to a certain age – a relation, however, that has changed clearly over the last decades. As a result of an interplay between the educational expansion and more accurate and extended anticipations regarding their future (work) lives (Goldin 2006), women prolonged their periods of education, viz. by more than five years across the OECD between 1970 and 2009 – and still by almost two and a half since 1990 (Gakidou et al. 2010). Subsequent to graduation, women enter the labor market with the increasing aim to pursue occupational success (Goldin 2006). Both aspects contribute to postponing the period of child care: over the last decades, family formation has been lagged by three to four years (e.g., Sobotka 2008). These considerations point to a decrease of both fertility rates and FLP in younger age groups, followed by a decreasing fertility simultaneous with an increasing FLP in the mid-20s, and an increase of both rates in older age groups. As a result, the rise into a positive correlation between TFR and FLP can be expected to be due to a compositional effect of correlations at different ages as supported by Figure 2.

Figure 2: Age-Specific Correlations between Fertility and Female Labor Force Participation between 1985 and 2010



Data: See Appendix

Heterogeneity in Space and Time

Some authors lay an additional focus on country- and time-specific heterogeneity, arguing that due to a disregard of these aspects, the observed change in correlation is perhaps questionable altogether (Kögel 2004; Engelhardt, Kögel and Prskawetz 2004). There have been different approaches to coping with countries' heterogeneity: Ahn and Mira (2002), for example, divide countries into three groups according to their FLP, unveiling their differences in the association with the respective TFR: while countries with low FLP also proceeded from formerly very high (2.75 in 1970) to very low levels of fertility (1.5 in 1995), high-participation countries' fertility rates only experienced a comparatively slight drop (from 2.2 in 1970 to 1.75 in 1977) and slightly increased again during the late-1980s. These contradicting trends may have contributed to the observed change in correlation. In a slightly different line of thought, Rindfuss, Guzzo and Morgan (2004) control for each

country's sensitivity of fertility to changes in FLP – this however apparently without allowing for variances across time - and derive institutionally different groups of countries: while the TFR in Scandinavia and the former British colonies is fairly insensitive to changes in the FLP, the opposite applies to Southern European countries. The authors argue that the changing cross-sectional correlation of TFR and FLP can also be explained by these differences. Going one step further, Kögel (2004) controls for unmeasured country-specific factors as well as for slope-heterogeneity across European regions (i.e. Scandinavian, Mediterranean and other countries) in fixed and random effects estimations. While other researchers uphold the positive cross-country correlation after 1985, he argues these findings have been due to the neglect of these aspects of country heterogeneity. In his empirical analysis, Kögel finds evidence for a persistently negative, though only marginally significant, correlation between TFR and FLP. He detects this to be particularly true for the Mediterranean countries while effects in other regional groups are insignificant. Implementing the idea of unobserved variation differently, Engelhardt (2009) chooses to control for both unobserved countryspecific as well as time-specific heterogeneity by incorporating respective fixed effects into a model which tries to accommodate restrictions of temporally and spatially correlated errors in pooled time series. Following this method she finds support for the positive bivariate correlation between FLP and TFR after 1985.

Heterogeneous Age-Specificity

Due to different cultural, political and economic structures, both total and age-specific developments do not only differ across time but also between countries. Different rates and intensities of development reflect this suggestion: the expansion of (higher) education varies

6

clearly across countries (e.g., Schofer and Meyer 2005), the impact on females' school attendance ranging between 2.7 (USA) and 7.5 (Netherlands) additional years in 2009 compared to 1970 (Gakidou et al. 2010). The FLP also grew at different speeds and from different starting points across countries: Sweden, for example, featured a rate around 55% in the early 1960s with an increase of about 25 points in the 1970s and early 1980s. Since then, the rate stagnates at almost 80%. Spain's FLP, in contrast, was still at about 35% in the late 1970s with steadily growing values in the last decades up to about 65% in 2010 (Appendix 1). Concerning family formation, in 1983 Finland was one of the first countries to show a postponement of two years compared to the formerly stable mean age at first birth – one of the last OECD countries was Portugal in 1997 (Sobotka 2008). Still, the median ages at first birth differ clearly: van Bavel and Nitsche (2012) state differences of up to four years across Europe's Western countries alone (Portugal: 26 years – Netherlands, Spain, Switzerland: 30 years).

The differing compatibility of the described age-specific periods of education, gainful employment and childcare across countries results in varying patterns of subsequence or concurrence of periods and therefore in different age-specific associations between fertility and FLP. To explain the differing compatibility, considering conditions at the societal level is inevitable. As such, Laat and Sevilla Sanz (2005) put forward a model on norms and attitudes regarding gender equality, concluding that social externality effects and their interaction with household attitudes lead to the change in the cross-country correlation between TFR and FLP: while traditional labor division is conductive to a higher number of children on the micro-level, on the macro-level more egalitarian values lead to an on average higher male

share of home production which allows fertility, a function of the sum of time devoted to household services, to increase. The related attitudes, social norms, and culture, however, differ substantially across countries, constituting long-term differences that have only been uncovered by rather short-term increases of the FLP.

In line with this thought, McDonald (2000) argues that low fertility may be due to conflicting orientations in social institutions: while individual-oriented institutions promote gender equality, the rearrangement of gender roles happens much slower in family-oriented institutions. The twentieth century's individual-oriented developments (higher education, women's participation in the labor market etc.) conflicted with persistently low gender equality in family-oriented institutions, prompting women to reduce and postpone births. As soon as family-oriented institutions catch up on gender equality, fertility can be expected to recover.

Interdependent with this, a complex of political and economic institutions determines opportunities and costs of childbearing and -rearing relative to gainful employment. Particularly relevant in this respect are child daycare and/or part-time employment. The occurrence of such institutions can be assumed to depend on a country's overall regime: while some liberal countries rely almost solely on the market's ability to facilitate the compatibility of family and career, others consider the state to be responsible for the provision of childcare. Still others have traditionally relied on subsidiarity and therefore on families to take care of their children (Esping-Andersen 1990), resulting in a fairly consecutive order of employment and childcare. A clustering along these ascribed and

8

observed lines, however, is only partly expedient as variation is high even within these groups¹. Instead, this paper takes Kögel's approach as a starting point and aims to go one step further: as the variation between countries and across time is of similar relevance as the actual correlational coefficients, we attempt to pinpoint countries' overall heterogeneity and its development over time.

3. Data and Methods

Data

For the empirical analysis, we assembled annual time series of both total and age-specific fertility rates and female labor force participation rates for OECD member states from data banks provided by the OECD (OECD.Stat Extracts), World Bank (World Development Indicators), European Commission (Eurostat) and the Max Planck Institute for Demographic Research (Human Fertility Database) (see Appendix). As studies do not differ with respect to the negative correlations prior to the mid-1980s, we focus on the much disputed time after 1985. This procedure ties in with Kögel's (2004) strategy of considering the time periods before and after 1985 separately. Also, as the collection of age-specific data is a rather new concept, this premise enables us to include data from as much as 17 OECD member states widely scattered over Europe (Belgium, Denmark, Finland, France, Germany, Greece, Ireland,

¹ Examples for within-regime variation: France contrasting Germany with regard to family, labor, taxation and pension policies for working mothers (Luci 2011); Portugal contrasting Southern Europe with regard to FLP (Appendix 1, cf. de Sousa 2005); Ireland contrasting other free-market states with regard to both fertility and FLP (Appendix 1)

Italy, Luxembourg, Norway, Portugal, Spain, Sweden, United Kingdom), North America (Canada, USA) and Asia (Japan).

Providing an overview, Appendix 1 displays each country's total and age-specific fertility and FLP behavior from 1960 until 2010. We assume women's main childbearing age to fall between 20 and 39 years, which is why we focus on age groups of between 20 and 24, 25 and 29, 30 and 34 as well as 35 and 39 years. While the TFR is calculated by summing the single-year age-specific figures, the fertility of aggregated age groups is mainly provided as averages from the corresponding age-specific rates. As a result, the values' ranges differ quite substantially with TFR-values between approximately 1.1 and 4.3 and age group-specific rates between 0.01 and 0.26 (below serving as proxies for age-specific fertility rates). While this does not affect the relative impression of age groups' fertility description in Appendix 1, readers must be aware that in the following multivariate analyses these small rates result in even smaller slope coefficients which are, however, not negligible.

Methods

To pay regard to the causal order of fertility decisions, the bivariate causal analyses are carried out with lagged variables for FLP. This is based on the assumption that individuallevel decisions for or against childbearing are taken approximately one year prior to measurable events such as births and, consequently, macro-level fertility. At the time of decision-making, current economic issues, like the FLP, are taken into account. This decision is supported by the finding that, in a minimum of two lags, the unadjusted total as well as age-specific FLPs Granger-cause the respective fertility rates. This, however, does not apply

10

in the opposite direction. This finding from time series between 1985 and 2010 contradicts Michael's (1985) results using data from 1950 to 1980, who reports the age-specific fertility rates to Granger-cause (married women's total) FLP.

After examining the development of fertility rates and FLP descriptively, focus is laid on multivariate analyses. To model the variation of the effect of total and age-specific female labor force participation FLP_{it-1} on the respective fertility rates FR_{it} across countries *i* and over time *t*, we include both fixed time effects and interaction effects between time and FLP into a Random Coefficient Model. This approach for time-series cross-section data has been promoted by Beck and Katz (2007). Unlike models relying on pooled data, the Random Coefficient Model estimates both fixed and random effects and therefore takes account of both different intercepts as well as different slopes across countries.

Specifically, the model allows for varying intercepts, expressed by unspecified country effects u_{0i} , and time residuals ε_{it} . Annual changes in mean fertility are included by adding fixed time effects v_t . A random continuous time effect Y_{it} controls for varying fertility slopes across countries. To estimate how FLP adds to explaining countries' heterogeneity, we append the FLP_{it-1} as a fixed effect. Country-specific effects of FLP are additionally tested by inserting a random coefficient FLP_{it-1} (not shown in the equation). A cross-level-interaction of FLP and year $FLP_{it-1} \times v_{it}$ then contributes to assessing if and how the influence of FLP on fertility differs by year across countries. Resulting in an overall equation that sets the foundation for a gradual empirical compilation, the model reads as follows:

$$FR_{it} = \beta_0 + v_t + \beta_1 FLP_{it-1} + \beta_2 FLP_{it-1} \times v_{it} + u_{0i} + u_{1i}Y_{it} + \varepsilon_{it}$$

In order to deal with temporally and spatially correlated errors, the residuals' nuisance is modeled as a first-order autoregression or AR(1) process (details in Engelhardt and Prskawetz 2005): $\varepsilon_{it} = \rho \varepsilon_{i,t-1} + \gamma_{it}$. Though tests for both contemporaneous correlations and residual heteroskedasticity have also been positive, we disregard these error structures in our models as they do not improve the model's explanatory power. Specifically, contemporaneously correlating countries appear to be rather random² while estimations with due regard to residual heteroskedasticity do not modify results substantially.

4. Results

Descriptive Results

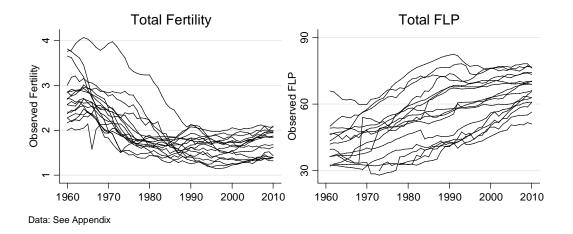
The graphs in Figure 3 to Figure 5 emphasize the relevance of considering both agespecificity and time as well as country heterogeneity by giving an overall impression of countries' relational developments of fertility and FLP³. Firstly, regarding the respective total rates in Figure 3, the TFR ranged at a high level between 2.0 and 3.8 in 1960. This variation went down to 1.3 and 2.5 respectively until 1985 and has only slightly changed since (2010: 1.3 to 2.1). This suggests that most of the changes in fertility took place before 1985. Regarding the total FLP, in contrast, countries vary considerably in their pace of development: long-established high-participation countries had already increased their rates

² For instance, Belgium's errors correlate strongly with Japan's – as do Luxembourg's with Ireland's. Rather obvious contemporaneous correlations, in contrast, like those between Norway and Sweden or Italy and any of the other Mediterranean countries, do not prove to be nearly as strong, if existent at all.

³ Appendix 1 supplements this picture by presenting countries' individual developments.

by the late 1980s, moving at fairly constant high levels after that. In contrast, an increase of FLP in traditionally low-participation countries does not show until the mid-1980s with signs of a further increase beyond the observation period. This is reflected in comparatively little country variation during both the 1960s and 2000s, though at considerably different levels, and a very wide variation during the decades in between.

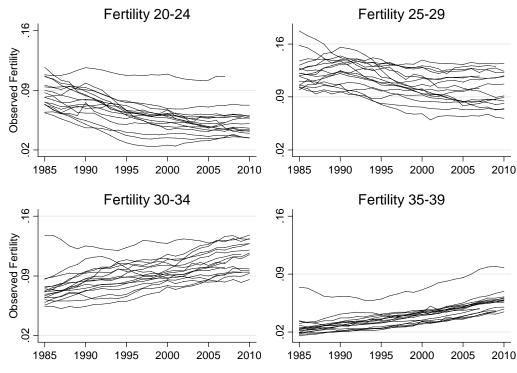
Figure 3: The Development of Total Fertility Rate and Total Female Labor Force Participation Rate between 1960 and 2010



In age-specific terms as suggested by Figure 4 and Figure 5, however, the picture looks very different. The youngest age group does not only show a strong decrease in fertility but also a slighter one in FLP. In the next oldest group, fertility decreases similarly while the countries' FLPs converge to a fairly high level. In the two oldest age groups, in contrast, both levels of fertility and FLP show, on average, increases. The development of the latter, however, is driven by a considerable amount of convergence, with many low-participation countries (almost) catching up on a level others have been keeping for the entire observation period.

Overall, Figure 4 shows that fertility in the late 1980s ranges highest for the age group between 25 and 29 years and by far lowest for women between 35 and 39 – with Ireland as a very pronounced outlier. In 2010, in contrast, women between 30 and 34 exhibit the highest average fertility rates, closely followed by women between 25 and 29 – though rates are considerably lower than in the high-fertility group of the 1980s. At the same time, fertility rates in the youngest and the oldest age group have converged from initially different levels in the course of time. In sum, countries' fertility rates appear to have harmonized across the observed age groups: while they differ greatly in 1985 with figures between 0.02 (age group 35 to 39 years) and 0.18 (25 to 29), their rates vary less and at lower levels in 2010, ranging between 0.03 (20 to 24) and 0.14 (30 to 34).

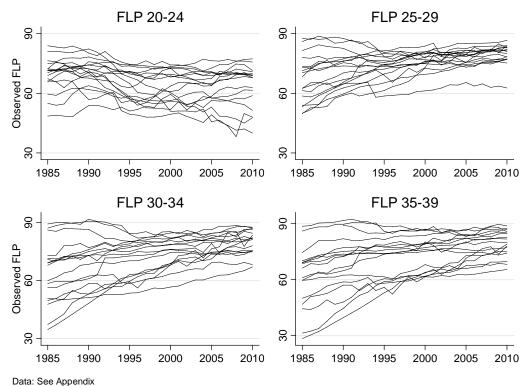




Data: See Appendix

Regarding the FLP, Figure 5 exhibits that countries vary considerably across all age groups in 1985 with wider variation for older women (range from 30% [35 to 39] to 90% [30 to 34]). Apart from the youngest women's FLP which continuously and even increasingly differs across countries at a decreasing average level (1985: range from 49% to 83%; 2010: 39% to 75%), this picture changes into one of remarkable convergence at very high levels across both countries and age groups until 2010 (range from 61% [25 to 29] to 90% [30 to 34, 35 to 39]). However, the development is composed of different paces of FLP-increase at different ages: the penetration of the labor market at higher rates even for low-participation countries starts earlier for younger age groups.

Figure 5: The Development of Age-Specific Female Labor Force Participation Rates between 1985 and 2010



Similar to the unveiling comparison of the bivariate correlations in Figure 1 and Figure 2, these observations strongly point to a compositional effect of TFR and total FLP from different age group-specific conditions. Hence they suggest that it is too short-sighted to only refer to total rates when studying the correlation of fertility and FLP. In addition to that, the figures convey an idea of country variability over the course of time and imply that it is indeed worthwhile to profoundly consider time-specific country heterogeneity.

Multivariate Results

To extract the cross-country association between FLP and fertility, multivariate methods are applied. In order to find a model that does justice to each of the observed groups' particular data basis, we make step-by-step estimations, gradually adding effect terms to the model. While considering countries' varying intercepts in fertility proves to be crucial for all observed groups, slopes show significant country variation for the total rate and the three youngest groups (though only marginally significant for women in their early 20s). Hence, further analysis has to account for country heterogeneity in both intercepts and slopes over the course of time. It is of course possible that further year-level explanatory variables lessen the extent to which countries vary. In any case, though, this has to be analyzed thoroughly. For women in their late 30s, in contrast, slopes do not differ between countries.

With regard to the effect of FLP on fertility rates, the relation proves to be rather complex. Surprisingly, the main effect does not help to explain either the total fertility rate or the fertility of women in their early 20s. In fact, in these cases the FLP does neither offer a significant fixed coefficient nor does it help to explain some of the countries' heterogeneity. In the age groups between 25 and 39 years, in contrast, the FLP offers a significant though small main effect according to which a 10% increase in FLP accounts for a fertility decrease of between 1.8% (30 to 34 years) and 3.3% (35 to 39 years) and helps to explain between-country variance by up to 34.7% (25 to 29 years).

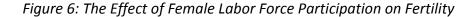
Despite these diverse main effects of FLP, the cross-level-interaction term of FLP and year⁴ contributes significantly to the model's quality. This implies that the influence of FLP on fertility differs significantly by year. Testing for its country-specific effects, in contrast, does not improve the comprehension significantly for any of the groups. Evidently, the effect of FLP on fertility does not vary between countries.

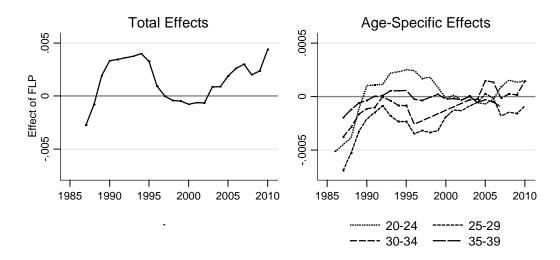
Based on the compiled models, Figure 6 illustrates within-country effects of FLP more specifically by describing its yearly effect on fertility in both total and age-specific terms. As a result of considering country heterogeneity in intercepts and slopes, the graphs differ clearly from the ones drawn on the basis of crude correlations as seen in Figure 1 and Figure 2. Nonetheless, it becomes apparent that the overall FLP's effect on TFR since 1988 indeed ranges in a slightly positive area, yet with a distinct decrease to a null relationship around 2000. Age-specifically, however, the picture is much more diverse and reveals compositional effects. While up to about 1990 the effect of FLP on fertility seems to develop quite steadily towards more positive figures for all age groups and the total rates respectively, the effects start to diverge in about 1992. Young women between 20 and 24 show a positive age-

⁴ For the age group between 34 and 39 years, for which previous tests proved no between-country variation in slopes, the interaction term is applied only on level 2.

specific correlation between FLP and fertility in the 1990s. Yet, women in their late 20s and early 30s already exhibit a repeated decline of correlation in the mid-1990s. For the rest of the observation period, this holds to be true for women in their late 20s, although the situation improves temporarily during the early 2000s. Those in their early 30s, in contrast, even show a slight though not solid positive correlation in the mid- and late-2000s. The oldest women's fertility, instead, proves to be fairly little influenced by FLP right from the start of the observation period, but even more so from the early 90s onwards.

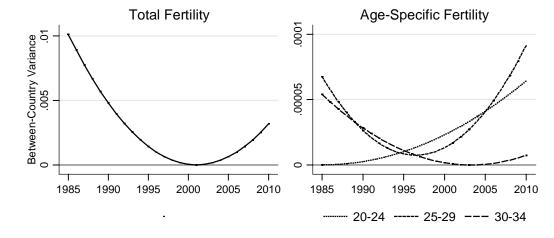
Drawing inferences from these age-specific effects about the total ones, a positive correlation during the early 90s seems to be mainly contingent on the age group between 20 and 24, but declines steeply around 1995 when the effects of younger and intermediate age groups compensate. The increasingly positive effect in the late 2000s, again, seems to be determined by the youngest women as well as those in their early 30s.

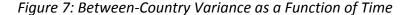




Displayed values at p < .05, gaps smoothed; Data: See Appendix

As we discussed earlier, however, these mean effects cannot be expected to convey the full extent of the association between the factors. Though the stated effects are thoroughly controlled for country- and time-specific variances, the variances themselves add valuably by giving an insight into country heterogeneity and its development across time. Figure 7 accentuates the change in the predicted fertility's variation due to country differences as a function of year. Coinciding with the quickly changing mean effect of FLP from negative to positive and almost zero figures, countries' predicted fertilities converge steadily until 2000 – the between-country variance declines to an OECD-wide harmonization. In the early years of the new millennium, though, along with the progressively positive effect of FLP on TFR, fertility's variance is on the rise again: countries' correlations develop at increasingly varying (positive) paces.





Data: See Appendix

Figure 7 also illustrates the between-country variance in FLP- and year-based fertility agespecifically across time. Young women in their early 20s show an increasing variance, implying that countries increasingly differ in their participation-related fertility at that age during times of positive FLP-effects on fertility, but especially when mean effects imply a zero impact which suggests country-specifically varying effects into areas of both negative and positive correlations. The next group consisting of women between 25 and 29 years of age portrays a u-shaped between-country variance. Countries differ considerably in this age group's participation-based fertility in the beginning and at the end of the observed period, even though they show a similar pattern in between. More precisely, countries' variance decreases to a minimum in 1996, while at the same time FLP's mean effect hits the negative low point, and increases again until 2010, along with a slight shift into less negative areas of correlation. For women in their early 30s, in contrast, countries vary strongly in their correlation between fertility and FLP in 1985 but converge remarkably after that: variance decreases until the mid-2000s while FLP's effect on fertility changes in rather negative areas and increases very slightly after that, partially into areas of positive effects. The oldest women's slopes, as formerly implied, do not vary significantly across countries but consistently move at a fairly high total level of variation while effects imply that FLP's mean impact is consistently rather low. The high variation is particularly contingent upon one outlying country, Ireland, whose fertility is continuously much higher than that of any other country. An addition to the given total and age-specific picture is offered in Appendix 2, illustrating the relative Variance Partition Coefficient, which expresses the share of betweencountry variance in the total variance.

5. Discussion

Ever since researchers have observed a change in the correlation between fertility and female labor force participation (FLP), the issue itself, its nature and its influential factors have been in social science's focus. Aspects of the compositional character of age-specific effects as well as the nature and scope of countries' heterogeneity, however, have been neglected. The present paper aims to fill this gap.

The study is based on annual total fertility rates and their equivalents for age groups between 20 and 39 years as well as the respective lagged FLP from 17 OECD countries between 1985 and 2010. Random Intercept and Random Coefficient Models are applied, allowing us to assess both heterogeneous slopes and intercepts across countries. The estimations clearly show that total and age-specific fertility behavior, FLP-effects and country variances are very distinct concepts that all add to the broad understanding of the correlation between fertility and FLP.

While the observed TFR has not changed much between 1985 and 2010, its development is contingent upon very different age- and country-specific developments. The influence of overall FLP on the TFR changes from negative to positive values in the late 1980s, maintains that level during the first half of the 1990s and falls into a null correlation between the mid-90s and early 2000s. Concurrently, until about 2000, the between-country variance estimated from FLP's effect is declining from a fairly high to a very low level. This means that even though the mean effect of FLP on TFR alternates strongly across time, countries converge in these effects, driven mainly by a convergence of FLPs. After 2003, however,

21

fertility and FLP exhibit simultaneous increases manifesting in positive effects. These are accompanied by increasing between-country differences, indicating a repeated divergence of countries regarding the effect of FLP on TFR. In summary, the picture appears to be rather complex and inconsistent and calls for a detailed analysis for compositional effects.

Descriptive analyses show distinctly differing developments across age groups. Observed fertility rates of young women in their early 20s exhibit a decrease, particularly during the late 1980s and 1990, that goes along with a slight decrease of the FLP. Mirroring in a positive mean effect of FLP on TFR, this development is in line with theoretical suppositions regarding the postponement of occupation and, even more so, fertility, as expanding periods of (higher) education concur with economic dependency and social norms of incompatibility. Beyond that, the timing of the decrease in FLP that partly drives the positive relation during the 1990s and late 2000s can be ascribed to periods of high youth employment that coincide with a continuing decrease in fertility for similar economic and normative reasons. Simultaneously, between-country variance increases. Apparently, countries' association between fertility and FLP starts to vary along with unemployment developments by which countries are heterogeneously affected and to which they react heterogeneously. Obviously, these heterogeneities increase over time. This hinders the evaluation of OECD states within a single uniform classification, and makes any overarching statements practically impossible.

Women in their late 20s similarly give evidence of decreasing fertility rates, though some countries show much steeper declines than others. These coincide with rising FLP, mirroring in consistently negative relations though they show slight improvements during the early 1990s and the early 2000s. In line with our assumption of an almost exclusive occupational period right after a prolonged educational one, these developments imply that women in their late 20s have been experiencing a repeated decline in the compatibility between gainful employment and childbearing. It seems they are generally confronted the most with internal ideas and external demands of life that contradict fertility. This seems especially true during the second half of the 1990s when countries jointly hit a low: the effect of FLP is at a negative mode while country variation is fairly small. Possibly, this development is supported by the emergence of lowest-low fertility in Europe that can mainly be traced back to a further postponement of births (cf. Kohler, Billari and Ortega 2002), along with the slow improvement of high (youth) unemployment rates during the late 1990s. Before and after that period, in any case, analysis proves to be more complicated as country variations are high. Countries reach the low point from very diverse and quickly changing preceding situations and also proceed to widely differing, though on average less incompatible circumstances for fertility and FLP.

The age group between 30 and 34 shows a fertility-pattern that is quite different from the groups before: fertility increases over the course of time, supporting the assumption of a postponement of fertility due to incompatible education- and occupation-oriented periods at younger ages. Simultaneously, though, the FLP increases and converges over time, which is reflected in a decreasing estimated heterogeneity across countries. Similar to the slightly younger group, however, the greatest incompatibility between fertility and FLP is observed during the mid-1990s. After that, the effects are developing towards a null or temporally even slightly positive correlation, which concurs with converging situations across countries.

The oldest observed women between 35 and 39 also show increasing fertility rates. From the beginning of the observed period, however, these rates are fairly unaffected by the FLP and, thus, labor market arrangements. Apparently, these women can rely on their acquired experience and occupational status, their financial and psychological autonomy, as well as supporting partners, friends and relatives. Furthermore, countries develop homogeneously across time, while the high variation is mainly imposed by single deviants.

The analyses yield that there are widely varying behavior patterns of labor participationbased age-specific fertility as well as a hardly comprehensible and strongly varying pattern of total effect development across time. While the youngest group's situation is determined by the decrease in both fertility and FLP, which are, however, subject to increasingly divergent country-specific conditions, the oldest women's fertility decisions seem to be beyond influential factors imposed by the labor market, though country variation is high. Women in their late 20s and early 30s, in contrast, appear to be most affected by the incompatibility of childbearing and gainful employment. Though the situation seems to have overcome its low point in the mid-1990s, countries differ increasingly in their development since. In any case, these results highlight the necessity of considering both age-specificity and country heterogeneity when further analyzing the correlation between fertility rates and FLP. This is equally true for research that advances to studying the nature of this correlation's long-term behavior.

Though these results offer a worthwhile addition to the research on the relation between TFR and FLP, there are limitations of this paper. Particularly, period-specific country heterogeneity has been traded for overarching functions across time that cannot illustrate the accurate progress of between-country variance. In addition yet beyond our control, the lack of data obtainability unfortunately puts an early end to one of the most pressing questions concerning a more long-term comparison of age-specific associations and compositional effects. Apart from that, it was not within the scope of this paper to control for further variables' influence on fertility rates, though this would be of major interest for future research. To furthermore include aspects of time and country heterogeneity, however, future research may want to deploy a different model as this paper's complex modeling would hardly tolerate additions. Another valuable aspect to pursue on the subject matter would be to elaborate country heterogeneity on a basis that spans single or grouped years. In any case, considering age-specificity and country heterogeneity should attain essentiality when researching fertility's influencing factors in future.

References:

Adserà, A. (2004). Changing Fertility Rates in Developed Countries. The Impact of Labor Market Institutions. *Journal of Population Economics* 17(1): 17-43.

Ahn, N. and Mira, P. (2002). A Note on the Changing Relationship Between Fertility and Female Employment Rates in Developed Countries. *Journal of Population Economics* 15: 667-682.

Beck, N. and Katz, J. N. (2007). Random Coefficient Models for Time-Series Cross-Section Data. Monte Carlo Experiments. *Political Analysis* 15: 182-195.

Beck, N. and Katz, J. N. (1995). What to Do (and Not to Do) With Time-Series Cross-Section Data. *The American Political Science Review* 89(3): 634-647.

Becker, G. S. (1960). An Economic Analysis of Fertility. In: Roberts, G. B. (ed.). *Demographic and Economic Change in Developed Countries*. Princeton: Princeton University Press: 209-231.

Becker, G. S. (1991). *A Treatise on the Family*. Enlarged Edition. Cambridge (MA): Harvard University Press.

Brewster, K. L. and Rindfuss, R. R. (2000). Fertility and Women's Employment in Industrialized Nations. *Annual Review of Sociology* 26: 271-296.

Butz, W. P. and Ward, M. P. (1979). The Emergence of Countercyclical US Fertility. *American Economic Review* 69: 318-328. Castles, F. G. (2003). The World Turned Upside Down. Below Replacement Fertility, Changing Preferences and Family-Friendly Public Policy in 21 OECD Countries. *Journal of European Social Policy* 13: 209-227.

de Laat, J. and Sevilla Sanz, A. (2007). Working Women, Men's Home Time and Lowest Low Fertility. Discussion Paper Series 308. Oxford: University of Oxford, Department of Economics.

de Sousa, S. C. (2005). Occupational Segregation and Female Labor Force Participation in Southern Europe [electronic resource]. Florence and Minho: European University Institute, Department of Economics and University of Minho. http://citeseerx.ist.psu.edu/viewdoc/summary?doi=10.1.1.181.417

Engelhardt, H., Kögel, T. and Prskawetz, A. (2004). Fertility and Female Employment Reconsidered. A Macro-Level Time Series Analysis. *Population Studies* 58(1): 109-120.

Engelhardt, H. and A. Prskawetz (2005). A Pooled Time-Series Analysis on the Relation Between Fertility and Female Employment. European Demographic Research Papers 1. Vienna: Vienna Institute of Demography of the Austrian Academy of Sciences.

Engelhardt, H. (2009). Zum Wandel der Korrelation von Fertilität und Frauenerwerbstätigkeit in Raum und Zeit. Eine empirische Analyse unter Berücksichtigung der Effekte ausgewählter sozialer Indikatoren. *Zeitschrift für Familienforschung* 21(3): 245-263.

Esping-Andersen, G. (1990). *The Three Worlds of Welfare Capitalism*. Cambridge: Polity Press.

Esping-Andersen, G. (1999). *Social Foundations of Postindustrial Economies*. Oxford: Oxford University Press.

Gakidou, E., Cowling, K., Lozano, R. and Murray, C. J. L. (2010). Increased Educational Attainment and Its Effect on Child Mortality in 175 Countries Between 1970 and 2009. A Systematic Analysis. *Lancet* 376: 959-974.

Goldin, C. (2006). The Quiet Revolution that Transformed Women's Employment, Education, and Family. NBER Working Paper 11953. Cambridge (MA): National Bureau of Economic Research.

Kögel, T. (2004). Did the Association Between Fertility and Female Employment Within OECD Countries Really Change Its Sign? *Journal of Population Economics* 17(1): 45-65.

Kohler, H.-P., Billari, F. and Ortega, J. A. (2002). The Emergence of Lowest-Low Fertility in Europe during the 1990s. *Population and Development Review* 28(4): 641-680.

Luci, A. and Thévenon, O. (2010). Does Economic Development Drive the Fertility Rebound in OECD Countries? INED Working Paper 167. Paris: Institut National d'Etudes Démographiques.

Luci, A. (2011). Frauen auf dem Arbeitsmarkt in Deutschland und Frankreich. Warum es Französinnen besser gelingt, Familie und Beruf zu vereinbaren. Internationale Politikanalyse. Berlin: Friedrich-Ebert-Stiftung.

28

McDonald, P. (2000). Gender Equity in Theories of Fertility Transition. *Population and Development Review* 26: 427-439.

Michael, R. T. (1985). Consequences of the Rise in Female Labor Force Participation Rates. Questions and Probes. *Journal of Labor Economics* 3(1/2): S117-S146.

Mincer, J. (1963). Market Prices, Opportunity Costs and Income Effects. In: Christ, C., Friedman, M., Goodman, L. A., Griliches, Z., Harberger, A. C., Liviatan, N., Mincer, J., Mundlak, Y., Nerlove, M., Patinkin, D., Telser, L. G. and Theil, H. (eds.). *Measurement in Economics. Studies in Mathematical Economics and Econometrics.* Stanford (CA): Stanford University Press.

Örsal, D. D. K and Goldstein, J. R. (2010): The Increasing Importance of Economic Conditions on Fertility. MPIDR Working Paper WP 2010-014. Rostock: Max-Planck-Institute for Demographic Research.

Pampel, F. C. (2001). *The Institutional Context of Population Change*. Chicago: The University of Chicago Press.

Rindfuss, R. R., Guzzo, B. K. and Morgan, S. P. (2003). The Changing Institutional Context of Low Fertility. *Population Research and Policy Review* 22(5-6): 411-438.

Schofer, E. and Meyer, J. W. (2005). The Worldwide Expansion of Higher Education in the Twentieth Century. *American Sociological Review* 70: 898-920.

Sobotka, T. (2008). Does Persistent Low Fertility Threaten the Future of European Populations? In: Surkyn, J., Deboosere, P. and van Bavel, J. (eds.). *Demographic Challenges for the 21st Century. A State of Art in Demography.* Brussels: VUBPRESS: 27-89.

van Bavel and Nitsche (2012). "The Proper Age for Parenthood" and Second Birth Rates in Europe. Accepted for publication in *European Sociological Review*.

Willis, R. J. (1973). A new Approach to the Economic Theory of Fertility Behavior. *Journal of Political Economy* 81: S14-S64.

Wilson, S. and Butler, D. M. (2007). A Lot More to Do. The Sensitivity of Time-Series Cross-Section Analyses to Simple Alternative Specifications. *Political Analysis* 15: 101-123.

Appendix

Total Fertility Rate:

Average number of children that would be born alive to a woman during her lifetime, basing on a given set of age-specific fertility rates observed in a population during a given year *Sources:* World Bank – World Development Indicators (all countries except Germany): http://data.worldbank.org/ [January 2013]; Max-Planck-Institute of Demographic Research – Human Fertility Database (West Germany until 1990, Reunited Germany since 1991): http://www.humanfertility.org [January 2013]

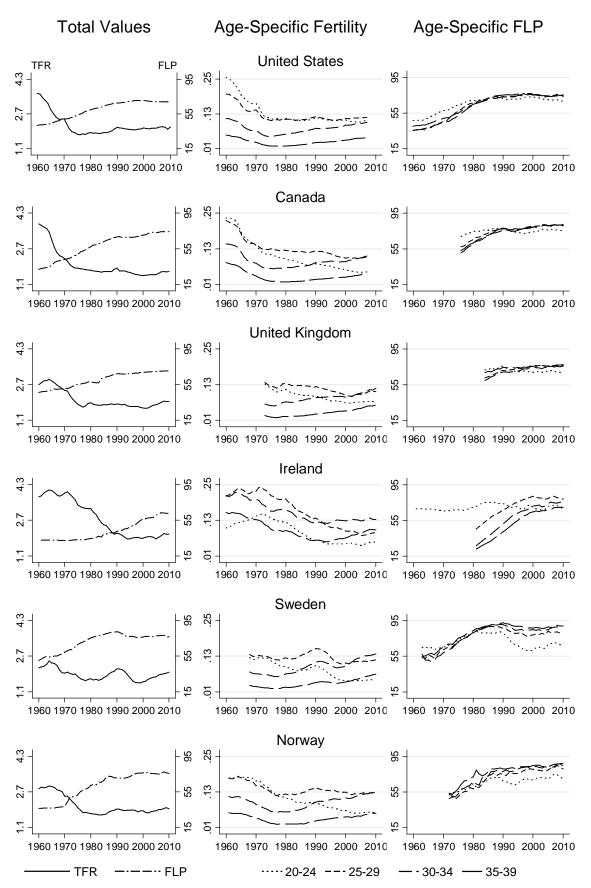
Age-Specific Fertility Rates:

Estimated average from observed fertility rates of ages within five-year ranges (20 to 24, 25 to 29, 30 to 34, 35 to 39) in a population during a given year

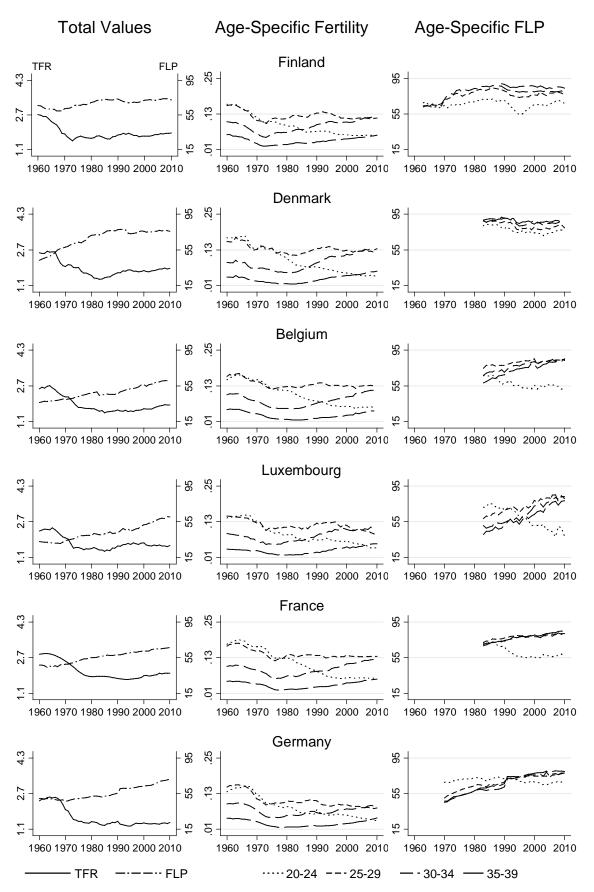
Sources: European Commission – Eurostat (all countries except the following): http://epp.eurostat.ec.europa.eu [January 2013]; Max-Planck-Institute of Demographic Research – Human Fertility Database (Canada, West Germany until 1990, Reunited Germany since 1991, Japan, United States): http://www.humanfertility.org [January 2013]

(Age-Specific) Female Labor Force Participation:

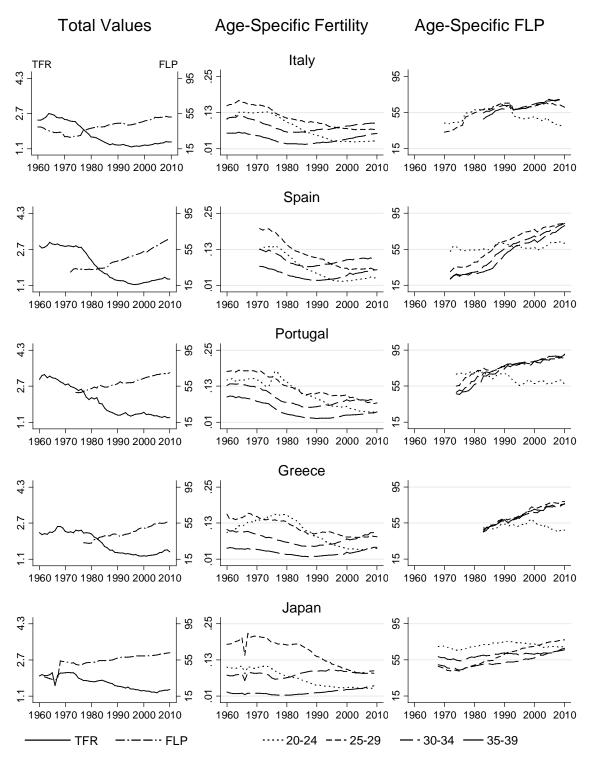
Number of females working part- or full-time or actively seeking employment at ages 15 to 64 for the total and in five-year groups (20 to 24, 25 to 29, 30 to 34, 35 to 39) for the agespecific rates divided by the total female population at the respective age *Sources:* OECD – OECD.Stat Extracts: http://stats.oecd.org/ [January 2013]



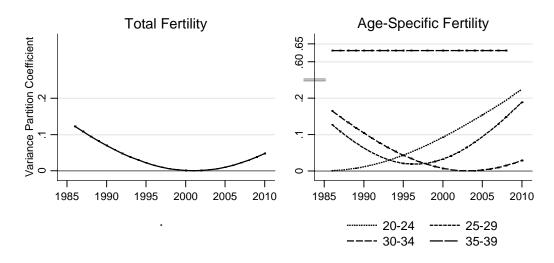
Data: OECD.Stat Extracts, Eurostat, Human Fertility Database



Data: OECD.Stat Extracts, Eurostat, Human Fertility Database



Data: OECD.Stat Extracts, Eurostat, Human Fertility Database



Data: See Appendix